

DUVAL COUNTY PUBLIC SCHOOLS PAXON ADVANCED STUDIES 3239 Norman E Thagard Blvd, Jacksonville, Fl 32254-1796 904-693-7583



School Hours: 8:10 AM - 2:55 PM Grades: 09-12

SUPERINTENDENT

Dr. Dana Kriznar kriznard@duvalschools.org

BOARD MEMBER

Warren Jones jonesw2@duvalschools.org


REGIONAL SUPERVISOR

Timothy Simmons simmonst@duvalschools.org



ENROLLMENT

| School Year | Enrollment | 09 | 10 | 11 | 12 |
|-------------|------------|-----|-----|-----|-----|
| 2020-21 | 1,307 | 342 | 382 | 297 | 286 |
| 2021-22 | 1,255 | 319 | 345 | 305 | 286 |
| 2022-23 | 1,213 | 330 | 305 | 277 | 301 |
| 2023-24 | 1,228 | 341 | 332 | 278 | 277 |

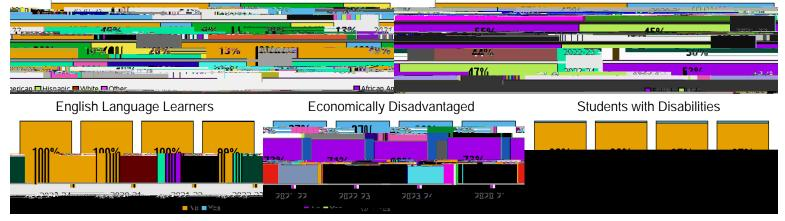


DEMOGRAPHICS

| School Year | African American | Hispanic | White | Other | Female | Male | English Language | Economically Disadvantaged | Student with Disabilities |
|----------------|---------------------|----------|-------|-------|--------|------|---------------------|-------------------------------|------------------------------|
| 2020-21 | 47% | 9% | 30% | 14% | 57% | 43% | 0% | 27% | 2% |
| 2021-22 | 49% | 9% | 29% | 13% | 55% | 45% | 0% | 27% | 2% |
| 2022-23 | 49% | 10% | 28% | 13% | 56% | 44% | 0% | 29% | 3% |
| 2023-24 | 49% | 10% | 27% | 14% | 53% | 47% | 1% | 32% | 3% |

Race/Ethnicity Breakdown

Gender Breakdown



SCHOOL GRADES

School grades were optional for the 2020-21 school year. A missing grade means data is not available to report.

| 2020-21 | 2021-22 | 2022-23 |
|---------|---------|---------|
| | А | A |

SCHOOL CLIMATE

Suspension Event % is determined by the number of total Referrals that had an Internal/Out of School event as part of the Referral.

Average Daily Attendance

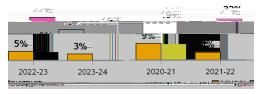
| | SCHOOL | DISTRICT | | |
|---------|--------|----------|--|--|
| 2020-21 | 97% | 91% | | |
| 2021-22 | 94% | 90% | | |
| 2022-23 | 93% | 89% | | |
| 2023-24 | 94% | 90% | | |


Internal Suspension Events

| • | | | | |
|---------|--------|----------|--|--|
| | SCHOOL | DISTRICT | | |
| 2020-21 | 15% | 22% | | |
| 2021-22 | 32% | 21% | | |
| 2022-23 | 16% | 17% | | |
| 2023-24 | 45% | 16% | | |

Out of School Suspension Events

| | SCHOOL | DISTRICT |
|---------|--------|----------|
| 2020-21 | 9% | 16% |
| 2021-22 | 4% | 19% |
| 2022-23 | 5% | 21% |
| 2023-24 | 3% | 22% |





STUDENT PERFORMANCE

Achievement - Percentage of full-year enrolled students who achieved a passing score (level 3+).

21%

32%

2023-24

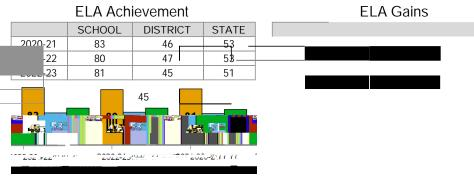
22%

Gain - Percentage of full-year enrolled students who achieved a learning gain from the prior year to the current year. No gains were reported in 2022-23.

2020-21

45%

2021-22



44 61.68CID 6 Tf 113.28.64700.64 dn09.04 48.4824 w []0 d d (80)Tj ET EMC /Artifact BMC 10.56 re Td (81)Tj ET EMC /Artifact BMC.569 0.* Td re B* []0 d []0 d 144.48 498 38.64 0.24 re B* []0 d []0 d 144.24 498 0.24 11.04 re B*